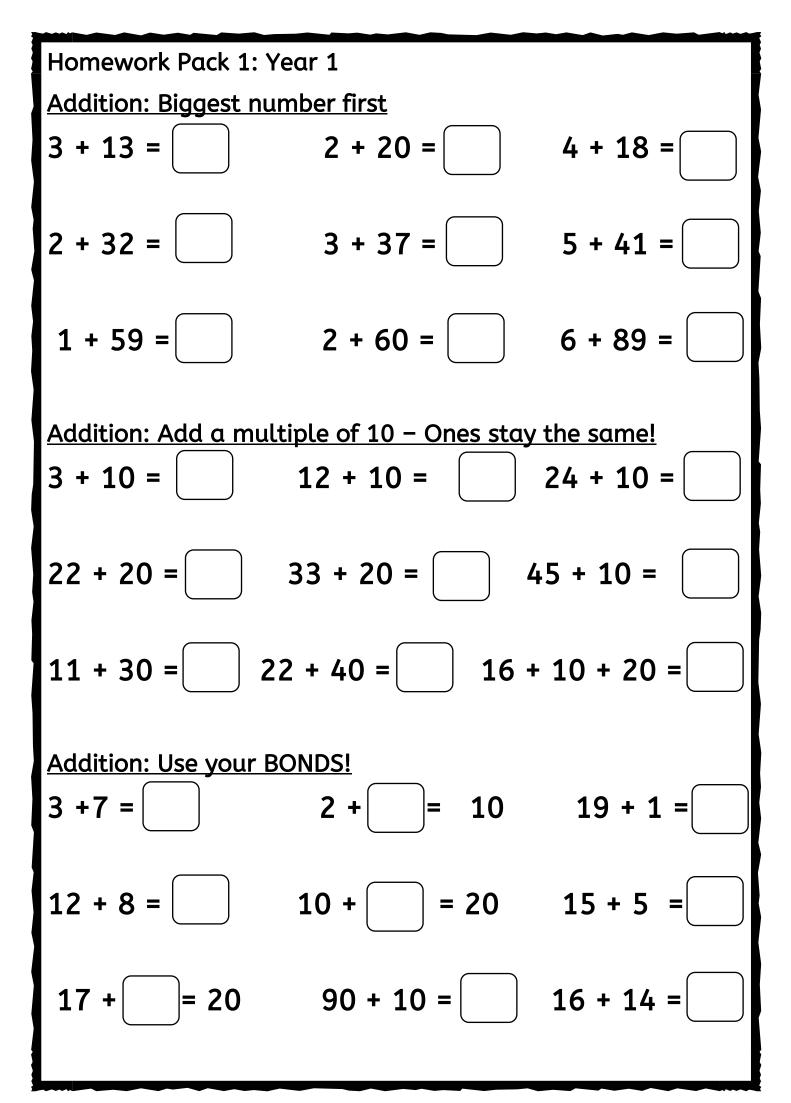
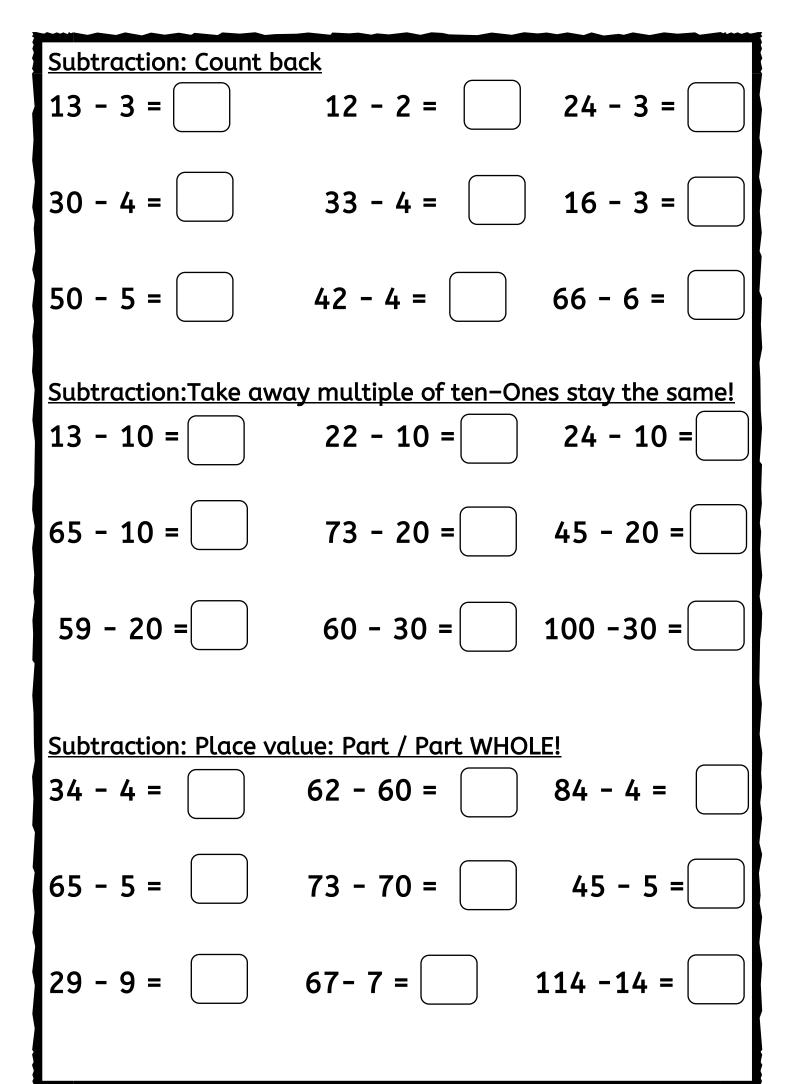
Homework Pack 1: Year 1

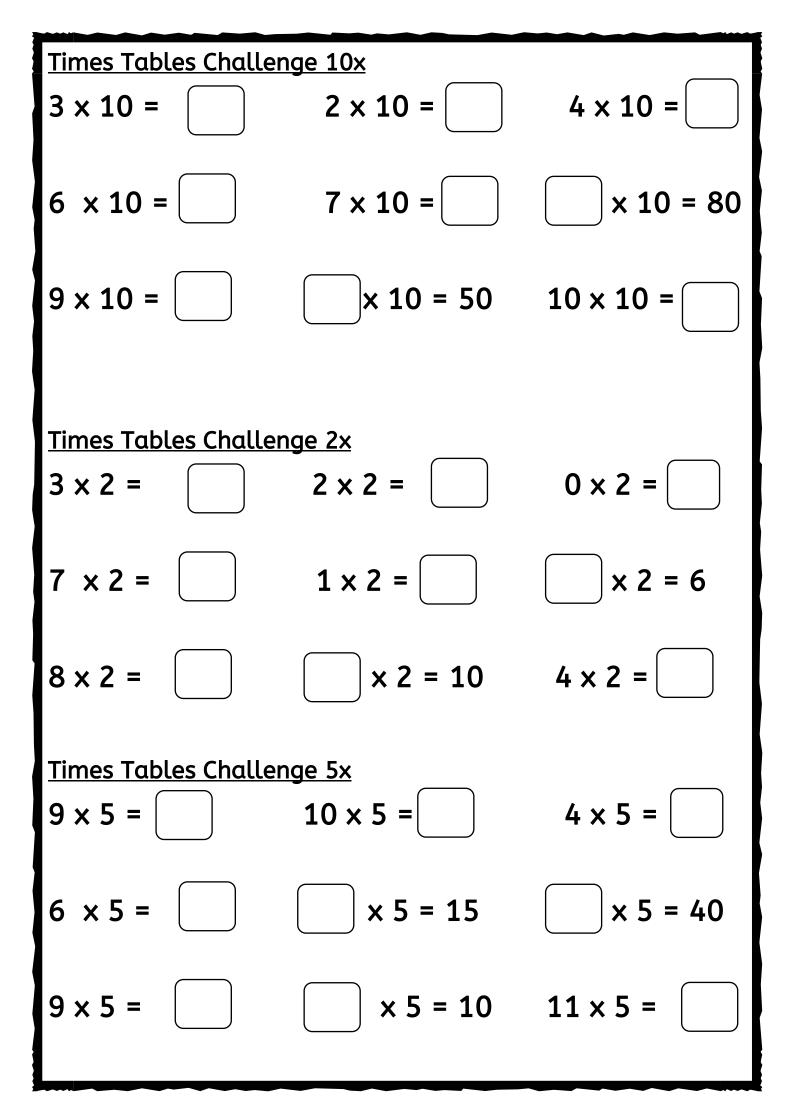
Addition Subtraction Times Tables / Counting in 2 5 10s Reading comprehension Reading Challenges Fact or Fiction Tricky word spelling / writing task Writing Tasks Fun Stuff


HUNDRED SQUARE

1	2	3	4	5	6	7	8	9	10
11	12	13	14	15	16	17	18	19	20
21	22	23	24	25	26	27	28	29	30
31	32	33	34	35	36	37	38	39	40
41	42	43	44	45	46	47	48	49	50
51	52	53	54	55	56	57	58	59	60
61	62	63	64	65	66	67	68	69	70
71	72	73	74	75	76	77	78	79	80
81	82	83	84	85	86	87	88	89	90
91	92	93	94	95	96	97	98	99	100









Reading Comprehenhsion:

Read the information about bats:

Bats are flying mammals that are nocturnal; they come out at night and sleep during the day. Did you know that they hand upside-down when they sleep. Bats are found in all types of habitats all around the world except in very cold places. Most bats can be found in caves or old buildings. There are over 900 different types of bats.

During the cold winter, some bats migrate to a warmer area. Some bats (like the brown bat) hibernate during the cold of winter, sleeping very deeply until warm weather arrives.

Most bats see well but depend on echo location to find their way in the dark. Bats are fruit-eaters (fruit, nectar, pollen) or insect-eaters (fruit, insects, small animals, and fish); one species, the South American vampire bat, feeds on the blood of living animals.

Fruit bats are sometimes known as flying foxes. These bats live in huge colonies, known as "camps." Fruit bats m

Bats' wings are like long fingers covered by thin skin, and they have furry bodies. These tailless mammals have weak legs and don't walk very well.

What does	; nocturnal	mean?
-----------	-------------	-------

What is a mammal?

Where are bats found?

Which bats hibernate?

What do bats eat?

What are fruit bats known as?

Do bats have tails?

READING TASKS:

- 1. Write the blurb to go on to the back of the book. Remember, you are trying to convince someone else to buy this book. You have to make it sound really good. Use some good adjectives and describe why someone might enjoy it.
- 2. Describe the setting of the book. If there are several, pick your favourite one. Use as much detail as you can.
- 3. Draw a picture of one of the settings in the book. Label everything in your picture, using words and phrases from the book.
- 4. Draw a picture of one of the characters from the book, including a thought bubble. Write things in the thought bubble that the character was thinking during the story. Label everything in your picture with words and phrases from the story.
- 5. Choose your ten most interesting facts from the book. Explain why you found these facts more interesting than the others in the book.
- 6. Find three illustrations from the book that you like. If there is already a caption, write a new caption for them for a younger audience. If there is no caption, write one of your own.

READING TASK 1: Book Cover

<u>Write a blurb!</u>

READING TASK 2:


Describe the setting!

READING TASK 3:

Draw and label the story setting!

READING TASK 4:

Draw a character




READING TASK 5:

<u>10 Amazing Facts from a Non-fiction Text !</u>

READING TASK 6:

Write some captions here:



Write the sentences into the correct place! Are they fact or fiction sentences?


A baby horse is called a puppy.	A cat has sharp claws.
A shark lives on the land.	An elephant is big.
A horse can fly.	Cows give us milk.
A zebra has black and white stripes.	A fish cannot swim.
A dog lays eggs.	A spider has six legs.

Fact	Fiction

TRICKY WORD READING:

Colour the tricky words if you know them!

When you know them all, select 5 and write 5 sentences on the next page.



TRICKY WORD WRITING:	
1	
2	
3	
4	
5	

WRITE ABOUT THIS SCENE:



WRITE ABOUT THIS SCENE:



WRITE ABOUT THIS CHARACTER:



JUST FOR FUN:

- Plant some seeds
- Write a letter to a family member
- Sort out 2 old toys to take to charity
- Do something to help around the house
- Draw a picture of your favourite animal
- Design and make a delicious sandwich
- Make a mug cake
- Make a den
- Call a grandparent to see if they are well
- Watch your favourite film
- Do some colouring
- Read 3 books
- Sort your books into fiction and non-fiction
- Write about your dream job!
- Play a board game
- Go for a Spring walk How many signs of Spring can you spot?
- Write a shopping list for your parents.
- Put on some music and sing and dance
- Do a jigsaw puzzle
- Look at some cookery books and plan a delicious meal for your family!

